

# Allianz Global Floating Rate Notes Plus - IT (H2-EUR) - EUR

# Fund for floating rate notes

Investors should note that, relative to the expectations of the Autorité des Marchés Financiers, this fund presents disproportionate communication on the consideration of non-financial criteria in its management.

#### Investment Objective

The fund primarily invests in floating rate notes. It may invest up to 50% of its assets in non-investment grade notes. Asset-/Mortgage-Backed Securities (ABS/MBS) and investments in emerging markets may account for up to 25% of fund assets. The fund's investment objective is to attain capital growth over the long term. Sustainability aspects are taken into account by the fund management. For more information on the investment strategy, the permissible asset classes and the sustainability approach, please refer to the sales prospectus.

#### **Fund Manager**

Carl Pappo (since 09/19/2022)

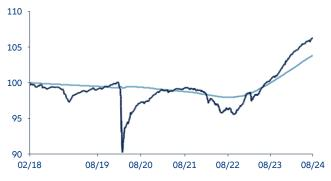
Oliver Sloper (since 03/01/2022)

Fabian Piechowski (since 03/01/2022)

Lukas Gabriel (since 06/15/2023)

#### Performance

# Since Inception <sup>1</sup>



■ Fund (base value = 100) ■ Benchmark (base value = 100)<sup>2</sup>

# Annual Performance (%) 1

	Fund	Benchmark <sup>2</sup>			
02/07/2018 - 08/31/2018	-0.62	-0.19			
08/31/2018 - 08/31/2019	-0.29	-0.30			
08/31/2019 - 08/31/2020	-1.89	-0.14			
08/31/2020 - 08/31/2021	2.14	-0.61			
08/31/2021 - 08/31/2022	-3.00	-0.81			
08/31/2022 - 08/31/2023	4.18	2.03			
08/31/2023 - 08/31/2024	5.90	3.86			

# Performance History (%) 1

	YTD	1M	3M	6M	1Y	3Y	3Y p.a.	5Y	5Y p.a.	S. Inc.	S. Inc. p.a.	2019	2020	2021	2022	2023
Fund	3.56	0.35	0.92	2.30	5.90	7.02	2.29	7.25	1.41	6.28	0.93	2.33	-1.32	0.57	-2.00	5.82
Benchmark <sup>2</sup>	2.60	0.29	0.91	1.92	3.86	5.11	1.68	4.33	0.85	3.82	0.57	-0.39	-0.17	-0.68	-0.33	3.10

Past performance does not predict future returns.

#### **Key Information**

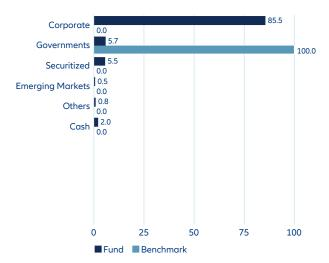
ISIN / German security no.	LU1740661324 / A2J BAF
Bloomberg Ticker / Reuters Ticker	AGFITH2 LX / ALLIANZGI01
Benchmark <sup>2</sup>	SOFR (hedged into EUR)
EU SFDR Category <sup>3</sup>	Article 8
Management company	Allianz Global Investors GmbH, Luxembourg
Investment manager	Allianz Global Investors GmbH & Allianz Global Investors UK Ltd
Custodian bank	State Street Bank International GmbH - Luxembourg branch
Launch date	02/07/2018
Net assets	435.42 mn. EUR
Share class volume	11.39 mn. EUR
Financial year end	9/30/
Min. investment (prospectus)	4,000,000 EUR
Registered for sale in	AE, AT, BW, CH, CY, DE, DK, ES, FI, FR, GB, GR, HK, LU, NL, NO, SE, SG
Number of Holdings	114

# Risk/ Return Ratios

	3 Years	5 Years
Alpha (%)	0.61	0.56
Beta	1.86	2.25
Coefficient of correlation	0.64	0.30
Information ratio	0.43	0.14
Sharpe ratio <sup>4</sup>	0.13	0.09
Treynor ratio	0.12	0.16
Tracking error (%)	1.42	4.03
Volatility (%) <sup>5</sup>	1.72	4.16

# Portfolio Structure 6

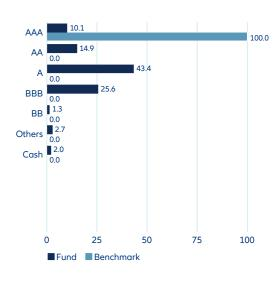
# Issuer/type of issue Breakdown (%) (weighted by market value)



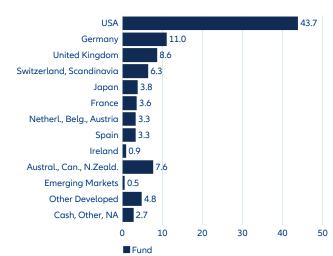
Top 10 Holdings (%) 7

Total	16.00
MERCEDES-BENZ FIN NA 144A VAR 31.07.2026	1.49
STANDARD CHARTERED PLC 144A VAR 08.02.2028	1.52
JPMORGAN CHASE & CO CC PERP VAR 01.05.2198	1.53
DAIMLER TRUCK FINAN NA 144A VAR 25.09.2027	1.55
BANK OF NY MELLON CORP VAR 21.07.2028	1.55
NOMURA HOLDINGS INC VAR 02.07.2027	1.61
BX 2018-GW A MBS VAR 15.05.2035	1.63
EUROPEAN BK RECON & DEV GMTN VAR 20.02.2028	1.66
INTL BK RECON & DEVELOP GDIF VAR 04.10.2030	1.69
LLOYDS BANKING GROUP PLC VAR 07.08.2027	1.77

# Rating Breakdown (%) (weighted by market value) <sup>8</sup>



# Country/Location Breakdown (%) (weighted by market value)



# Fee Structure

Front-end load (%) 9	currently 0.00 (max. 2.00)
All-in fee in % p.a. <sup>9</sup>	currently 0.31 (max. 0.60)
TER (%) 10	0.32

# **Key Figures**

3.39
3.44
0.10
Α

#### **Opportunities**

- Prospect of yield above money market rates, above-average yield potential of ABS/MBS
- + Relatively high degree of price stability through short duration
- Broad diversification across numerous securities
- Possible extra returns through single security analysis and active management
- + Currency gains possible in share classes not hedged against investor currency
- Sustainability aspects are taken into account by the fund management.
   For more information on the sustainability approach, please refer to the sales prospectus

#### Risks

- High-yield bonds and ABS/MBS entail above-average risk of volatility, illiquid markets and capital loss. The volatility of fund prices may be increased
- Limited return potential due to short duration
- Sustainability approach narrows the investment universe
- Limited participation in the yield potential of single securities
- Success of single security analysis and active management not guaranteed
- Currency losses possible in share classes not hedged against investor currency

#### FOR FUND DISTRIBUTORS AND PROFESSIONAL INVESTORS ONLY

- Calculated at the net asset value, excl. front-end load, distributions reinvested. Calculation according to method as defined by BVI, the German Fund Companies
  Association. Any front-end loads reduce the capital employed and the performance.
- 2) Benchmark history: until 30/09/2021 LIBOR USD 3-Month (hedged into EUR), until 28/11/2019 EURIBOR 3-Month (in EUR)
- 3) This fund has been classified as an Article 8 under SFDR: EU Sustainable Finance Disclosure Regulation. Information accurate at time of publishing. Investors should take into account all the characteristics and/ or objectives of the fund as described in its prospectus and Key Investor Document (regulatory.allianzgi.com).
- 4) The Sharpe ratio states the relationship between the return generated by the fund and the investment risk. The fund's excess return versus the risk-free market rate is compared to volatility. Negative values are not meaningful.
- 5) Volatility measures the fluctuation range of the fund's performance over a specified period of time.
- 6) This is for guidance only and not indicative of future allocation.
- 7) Securities mentioned in this document are for illustrative purposes only and do not constitute a recommendation or solicitation to buy or sell any particular security. These securities will not necessarily be comprised in the portfolio by the time this document is disclosed or at any other subsequent date.
- 8) Breakdown based on best available rating for each security. Data published by index provider may differ due to different calculation methodologies.
- 9) If the acquisition of Fund units is subject to a sales charge, up to 100% of such sales charge may be collected by the distributor; the exact amount shall be mentioned by the distributor as part of the investment advisory process. This also applies to any payment by the Management Company of an ongoing distribution fee from the all-in fee to the distributor. The all-in fee includes the expenses previously called management, administration and distribution fees.
- 10) TER generally: Total cost (except transaction costs) charged to the fund during the last financial year. TER for funds-of-funds: The costs incurred by the fund itself (except transaction costs). Since the fund held other investment units ("target funds") in the reporting period, further costs, charges and fees may have been incurred at the level of the target fund.
- 11) Yield to Worst represents the lowest potential yield that an investor could theoretically receive on the bond up to maturity if bought at the current price (excluding the default case of the issuer) and includes the underlying yield and any gains/ losses from hedging back to base currency. The yield to worst is determined by making worst-case scenario assumptions, calculating the returns that would be received if worst-case scenario provisions, including prepayment, call or sinking fund, are used by the issuer (excluding the default case). It is assumed that the bonds are held until maturity and interest income is reinvested on the same conditions. The yield to worst is a portfolio characteristic; in particular, it does not reflect the actual fund income. The expenses charged to the fund are not taken into account. As a result, the yield to worst is not suitable as an indicator of the future performance of a bond fund. Forecasts are not a reliable indicator of future results.
- 12) Theoretical Yield to Maturity is the approximation of the 1-year-forward-looking income characteristics of the Fund, considering both the spread and cash rate levels in each local market. Cash rates are based on the yield of a 1 year receiver swap in the local share class currency, spread is derived from the asset swap spread of the credit allocations, adjusted for forward currency hedging basis impacts. It is assumed that the bonds are held until maturity and interest income is reinvested on the same conditions. The yield to maturity is a portfolio characteristic; in particular, it does not reflect the actual fund income. The expenses charged to the fund are not taken into account. As a result, the yield to maturity is not suitable as an indicator of the future performance of a bond fund. Approximation is not a reliable indicator of future results.

#### Disclaime

Investing involves risk. The value of an investment and the income from it may fall as well as rise and investors might not get back the full amount invested. Investing in fixed income instruments may expose investors to various risks, including but not limited to creditivorthiness, interest rate, liquidity and restricted flexibility risks. Changes to the economic environment and market conditions may affect these risks, resulting in an adverse effect to the value of the investment. During periods of rising nominal interest rates, the values of fixed income instruments (including positions with respect to short-term fixed income instruments) are generally expected to decline. Conversely, during periods of declining interest rates, the values of these instruments are generally expected to rise. Liquidity risk may possibly delay or prevent account withdrawals or redemptions. Allianz Global Floating Rate Notes Plus is a sub-fund of Allianz Global Investors Fund SICAV, an open-ended investment company with variable share capital organised under the laws of Luxembourg. Post performance does not predict future returns. If the currency in which the past performance is displayed differs from the currency of the country in which the investor resides, then the investor should be aware that due to the exchange rate fluctuations the performance shown may be higher or lower if converted into the investor's local currency. This is for information only and not to be construed as a solicitation or an invitation to make an offer, to conclude a contract, or to buy or sell any securities. The products or securities described herein may not be available for sale in all jurisdictions or to certain categories of investors. This is for distribution only as permitted by applicable law and in particular not available to residents and/or nationals of the USA. The investment apportunities described herein do not take into account the specific investment objectives, financial situation, knowledge, experience or specific needs of any parti